

It's a permanent solution for identification, directional, information and regulation signage with excellent quality and presentation.

#### **Features and Benefits**

modula

Simple: Information update is easier than ever.

Modular: Change the whole sign or just parts of it, combine several modules to make bigger signs or directories.

Installation: Clips ready to install with adhesive or screws.

# How to order



## Radius clips (ABS plastic)

3-CBN-e	Black	1.2 in
6-CBN-e	Black	2.4 in
9-CBN-e	Black	3.6 in
12-CBN-e	Black	4.8 in
15-CBN-e	Black	6 in
21-CBN-e	Black	8.4 in

Clips also available in square design. Just change the CBN code to CDN to order.

## FlatLip Modules (Aluminum)

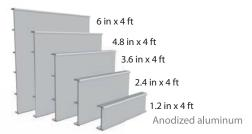
3-MGA-122-e	Anodized Natural	1.2 in x 4 ft
6-MGA-122-e	<b>Anodized Natural</b>	2.4 in x 4 ft
9-MGA-122-e	<b>Anodized Natural</b>	3.6 in x 4 ft
12-MGA-122-e	<b>Anodized Natural</b>	4.8 in x 4 ft
15-MGA-122-e	<b>Anodized Natural</b>	6 in x 4 ft

# Mounting Options (Black PVC)

M-E-122-e Desktop 4 ft M-B-122-e Suspended/Projected 4 ft

# System components

# FlatLip Modules



## Desktop & Projected Mounting

For Wall or Desktop Mounts For Suspended or Proyecting Mounts

Black PVC

Clips

8.4 in


6 in

4.8 in

1.2 in

Black ABS clips

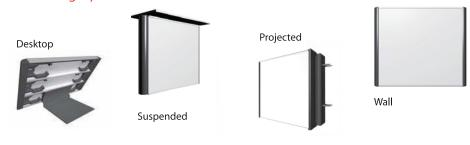
# Clip Shapes



square radius

# **Mounting Options**

Black PVC



## Assembly

1.-Cut the module to the desired size



4.- Insert design into module, if needed cover design with non-glare clear lens of up to 0.030 in



2.-Attach clips to wall with double faced adhesive or screws.



5.- Snap - Fit module on the clips





Your sign is finished!





# Available at:







WORLDWIDE www.e-modula.co info@e-modula com

#### Note

The module can receive Vinyl, screen printing, digital printing, ADA and many other design and material options.

¡Imagine the possibilities!